#### URGENT FIELD SAFETY NOTICE: MEDICAL DEVICE – REMOVAL Reference Number: FSCA 3011175548-05/08/2024-001-R

Atrium/Getinge Advanta VXT and Flixene Vascular Grafts Slider Graft Deployment System (GDS) component

ADVANTA VXT and FLIXENE VASCULAR GRAFTS				
Product REF Number	Product Name	UDI-DI		
22012	ADVANTA VXT, 6X40, 1GDS, NH, STR-SW	00650862220124		
22014	ADVANTA VXT, 8X40, 1GDS, NH, STR-SW	00650862220148		
22016	ADVANTA VXT, 5X50, 1GDS, NH, STR-SW	00650862220162		
22017	ADVANTA VXT, 6X50, 1GDS, NH, STR-SW	00650862220179		
22018	ADVANTA VXT, 7X50, 1GDS, NH, STR-SW	00650862220186		
22019	ADVANTA VXT, 8X50, 1GDS, NH, STR-SW	00650862220193		
22025	ADVANTA VXT, 5X70, 1GDS, NH, STR-SW	00650862220254		
22026	ADVANTA VXT, 6X70, 1GDS, NH, STR-SW	00650862220261		
22027	ADVANTA VXT, 7X70, 1GDS, NH, STR-SW	00650862220278		
22028	ADVANTA VXT, 8X70, 1GDS, NH, STR-SW	00650862220285		
22058	ADVANTA VXT, 5X40, 1GDS, FH, STR-SW	00650862220582		
22059	ADVANTA VXT, 6X40, 1GDS, FH, STR-SW	00650862220599		
22061	ADVANTA VXT, 5X50, 1GDS, FH, STR-SW	00650862220612		
22062	ADVANTA VXT, 6X50, 1GDS, FH, STR-SW	00650862220629		
22063	ADVANTA VXT, 7X50, 1GDS, FH, STR-SW	00650862220636		
22064	ADVANTA VXT, 8X50, 1GDS, FH, STR-SW	00650862220643		
22070	ADVANTA VXT, 6X70, 1GDS, FH, STR-SW	00650862220704		
22071	ADVANTA VXT, 7X70, 1GDS, FH, STR-SW	00650862220711		
22072	ADVANTA VXT, 8X70, 1GDS, FH, STR-SW	00650862220728		
22075	ADVANTA VXT, 6X80, 1GDS, FH, STR-SW	00650862220759		
22076	ADVANTA VXT, 7X80, 1GDS, FH, STR-SW	00650862220766		
22114	ADVANTA VXT, 4-6X45, 1GDS, NH, TPR-SW	00650862221145		
22115	ADVANTA VXT, 4-7X45, 1GDS, NH, TPR-SW	00650862221152		
22116	ADVANTA VXT, 5-8X45, 1GDS, NH, TPR-SW	00650862221169		
22117 22169	ADVANTA VXT, 4-7X70, 1GDS, NH, TPR-SW	00650862221176 00650862221695		
22109	ADVANTA VXT, 6X40, 1GDS, NH, STR-TW ADVANTA VXT, 8X40, 1GDS, NH, STR-TW	00650862221695		
22170	ADVANTA VXT, 6X40, TGDS, NH, STR-TW ADVANTA VXT, 6X50, 1GDS, NH, STR-TW	00650862221701		
22175	ADVANTA VXT, 7X50, 1GDS, NH, STR-TW	00650862221756		
22185	ADVANTA VXT, 7X30, 1GDS, NH, STR-TW	00650862221765		
22185	ADVANTA VXT, 7X70, 1GDS, NH, STR-TW	00650862221862		
22180	ADVANTA VXT, 8X70, 1GDS, NH, STR-TW	00650862221802		
22190	ADVANTA VXT, 6X80, 1GDS, NH, STR-TW	00650862221909		
22192	ADVANTA VXT, 8X80, 1GDS, NH, STR-TW	00650862221923		
22209	ADVANTA VXT, 8X40, 1GDS, FH, STR-TW	00650862222098		
22212	ADVANTA VXT, 6X50, 1GDS, FH, STR-TW	00650862222128		
22213	ADVANTA VXT, 7X50, 1GDS, FH, STR-TW	00650862222135		
22214	ADVANTA VXT, 8X50, 1GDS, FH, STR-TW	00650862222142		
22220	ADVANTA VXT, 6X70, 1GDS, FH, STR-TW	00650862222203		
22221	ADVANTA VXT, 7X70, 1GDS, FH, STR-TW	00650862222210		
22222	ADVANTA VXT, 8X70, 1GDS, FH, STR-TW	0065086222227		
22225	ADVANTA VXT, 6X80, 1GDS, FH, STR-TW	0065086222258		
22227	ADVANTA VXT, 8X80, 1GDS, FH, STR-TW	00650862222272		
22266	ADVANTA VXT, 4-7X80, 1GDS, FH, TPR-TW	00650862222661		
22267	ADVANTA VXT, 5-8X80, 1GDS, FH, TPR-TW	00650862222678		

ADVANTA VXT and FLIXENE VASCULAR GRAFTS				
Product REF Number	Product Name	UDI-DI		
22297	ADVANTA VXT, 4-7X45, 2GDS, NH, TPR-SW	00650862222975		
25052	FLIXENE, 6X50, 1GDS, STR	00650862250527		
25056	FLIXENE, 7X50, 1GDS, STR	00650862250565		
25058	FLIXENE, 6X50, 1GDS, GW	00650862250589		
25059	FLIXENE, 7X50, 1GDS, GW	00650862250596		
25061	FLIXENE, 6X40, 1GDS, GW	00650862250602		
25062	FLIXENE, 7X40, 1GDS, GW	00650862250619		
25125	FLIXENE, 6X30, 1GDS, GW	00650862251258		
25126	FLIXENE, 7X30, 1GDS, GW	00650862251265		
25128	FLIXENE, 4-6X35, 2GDS, GWT-GW	00650862251289		
25129	FLIXENE, 4-7X35, 2GDS, GWT-GW	00650862251296		
25134	FLIXENE, 4-6X45, 2GDS, GWT	00650862251340		
25135	FLIXENE, 4-7X45, 2GDS, GWT	00650862251357		
25137	FLIXENE, 4-6X45, 2GDS, GWT-GW	00650862251371		
25138	FLIXENE, 4-7X45, 2GDS, GWT-GW	00650862251388		
25141	FLIXENE, 4-7X30, 2GDS, GWT-GW	00650862251418		
25142	FLIXENE, 6X30, 1GDS, STR	00650862251425		
Expiration Dates:	Prior to 27FEB2027			
Distribution Dates:	30APR2021 to 27FEB2024			

# Dear Hospital Contact,

Atrium Medical Corporation, a subsidiary of Getinge, is initiating a voluntary Medical Device Removal for the Advanta VXT and Flixene Vascular Grafts with the above Product REF Numbers and Expiration Dates due to a manufacturing issue identified with the Slider Graft Deployment System (GDS), a component of the Advanta VXT and Flixene Vascular Grafts. Please contact Atrium Medical Corporation/Getinge to return and receive replacement of affected Advanta VXT and Flixene Vascular Grafts. **The Slider GDS is the only part of the device that is impacted by the identified manufacturing issue; the graft itself is not impacted.** Advanta VXT and Flixene expanded polytetrafluoroetheylene (ePTFE) Vascular Grafts are intended for use in arterial vascular reconstruction, segmental bypass, and for arteriovenous vascular access. Advanta VXT and Flixene ePTFE Vascular Grafts are offered with and without a Slider GDS; this Medical Device Removal only affects customers that received Advanta VXT and Flixene Vascular Grafts with a Slider GDS from the affected lots. The function of the Slider GDS is to facilitate graft insertion and delivery to the target location. Grafts with the Slider GDS include a clear sheath to reduce friction during placement. The Slider GDS tip connects to the Atrium vascular graft tunneling system.

## Identification of the Issue:

Between 27 December 2023 and 17 April 2024, Atrium Medical Corporation/Getinge received eight (8) complaints reporting that the Slider GDS Swivel Rod separated from the Slider GDS Swivel Core, and three (3) complaints that reported a notable gap between the Slider GDS Swivel Rod and the Slider GDS Anchor (See Figure 1 and 2), which triggered this voluntary Medical Device Removal. In total, there have been 12 complaints related to this issue in the last three years (the product's shelf life). There have been reports of prolonged procedures. In some cases, additional medical interventions were performed such as completing passage of the graft with forceps (3 cases), passing of a new graft through the pre-existing tunnel (5 cases), and using fluoroscopy to confirm GDS components were not present (1 case).

The root cause of the issue was determined to be a piece of manufacturing equipment that was not operating as intended, resulting in insufficient crimping of the Slider GDS components. Atrium Medical Corporation/Getinge took actions to prevent this issue from occurring in the future.

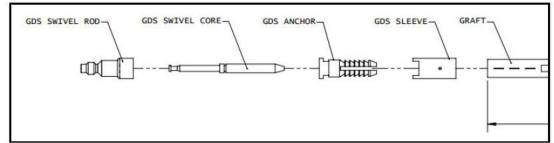


Figure 1 Slider GDS Components



Figure 2 Slider GDS Separation and Notable Gap

# Risk to Health:

Atrium Medical Corporation/Getinge performed a health hazard evaluation, which identified a low potential for health risk from the following harms: inconvenience, procedural delay, seroma, edema, hemorrhage, and additional intervention.

If a patient was already successfully treated with one of the affected lots of Advanta VXT or Flixene Vascular Grafts, no action is required as the issue is only associated with the Slider GDS, which is used during implantation.

# Actions to be taken by the Customer:

Our records indicate that you have received one or more of the Advanta VXT or Flixene Vascular Grafts from the affected Product REF numbers.

Please examine your inventory immediately to determine if you have any of the Advanta VXT or Flixene Vascular Grafts with the Product REF number listed in this notice and an expiration date prior to 27FEB2027.

Note: The Product REF number (5 digit code) and the Expiration Date can be found on the product label (illustrated in Figures 3 and 4 below).

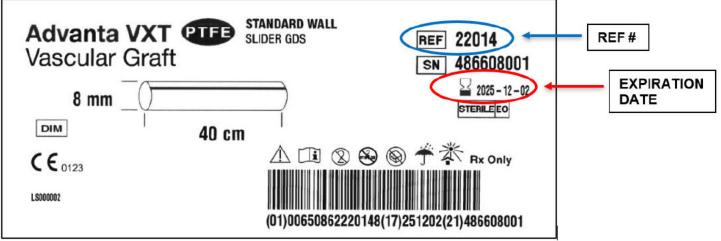


Figure 3 Advanta VXT Product Label

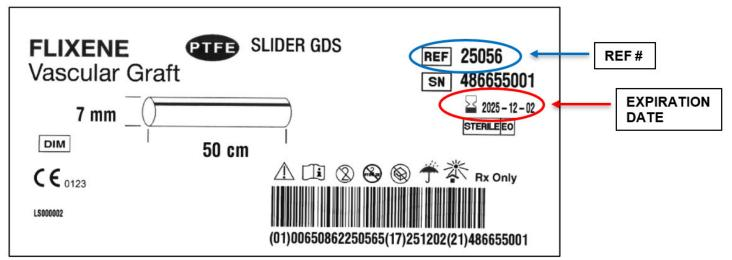


Figure 4 Flixene Product Label

Whether or not you have affected product(s) with the Product REF numbers and Expiration Dates listed in this notice, please complete and sign the attached MEDICAL DEVICE – REMOVAL RESPONSE FORM to acknowledge that you have received this notification. Return the completed form to Getinge by e-mailing a scanned copy to [INSERT SSU EMAIL] or by faxing the form to [INSERT SSU FAX]. If you are a distributor who has shipped any affected products to customers, please forward this document to their attention for appropriate action.

Should you have any affected product, please ensure that users at your facility are aware of this Field Safety Notice and post a copy of the Field Safety Notice on Page 8 in all inventory locations within your facility where the affected devices are stored.

# Do the following:

# 1. Return Affected Product

- a. If you have any affected grafts of the Product REF numbers and Expirations Dates listed on Pages 1 and 2, return the product.
- b. Please contact your local Atrium Medical Corporation/Getinge Customer Support department to receive instructions for returning any affected unused/unexpired product.
- c. Atrium Medical Corporation/Getinge will provide replacement product upon your acknowledgement that you have affected product for return. You can expect to receive replacement product within 5-8 weeks for most graft references after documentation has been received.
- 2. As stated above, you are instructed to return affected product. However, if there is a medical need to use the device and there is no alternative device available, then the graft may be used by removing the Slider GDS component as described below.
  - a. Cut the Slider GDS off the graft using sharp surgical scissors or a scalpel. Remove the clear plastic sheath. Discard the Slider GDS and the clear plastic sheath.
  - b. Once the tunnel is formed, the physician may either:
    - i. Place the graft over the end of the Vascular Graft Tunneler Tip and connect the graft to the Vascular Graft Tunneler Tip by placing a suture through the hole in the Vascular Graft Tunneler Tip to the graft as instructed in the IFU.
    - ii. Follow standard surgical procedure as deemed appropriate.

# Type of Action by Atrium Medical Corporation/Getinge:

If requested, Atrium Medical Corporation/Getinge will facilitate the removal of affected products from your facility and provide replacement product for your return of these products.

If you have any questions, please contact your Getinge representative.

Sincerely,

#### URGENT FIELD SAFETY NOTICE: MEDICAL DEVICE – REMOVAL Reference Number: FSCA 3011175548-05/08/2024-001-R Atrium Pneumostat Chest Drain Valve

Index Account Number FACILITY NAME STREET ADDRESS CITY, STATE, ZIP CODE

#### Advanta VXT and Flixene Vascular Grafts with Slider GDS

PRODUCT CODES (REF): 22012, 22014, 22016, 22017, 22018, 22019, 22025, 22026, 22027, 22028, 22058, 22059, 22061, 22062, 22063, 22064, 22070, 22071, 22072, 22075, 22076, 22114, 22115, 22116, 22117, 22169, 22170, 22175, 22176, 22185, 22186, 22187, 22190, 22192, 22209, 22212, 22213, 22214, 22220, 22221, 22222, 22225, 22227, 22266, 22267, 22297, 25052, 25056, 25058, 25059, 25061, 25062, 25125, 25126, 25128, 25129, 25134, 25135, 25137, 25138, 25141, 25142 EXPIRATION DATES: Prior to 27FEB2027

Please complete this entire two page form where applicable, whether or not you have product to return.

I acknowledge that I have read and understand this Medical Device Removal notice for the affected product. I have ensured that all affected recipients and users of the affected Advanta VXT and Flixene Vascular Grafts with Product REF numbers and expiration dates identified on Pages 1 and 2 of this letter, have been notified accordingly.

#### **Facility Representative Information:**

Signature:			Date:	Date:	
Name:					
Phone:	Email:				
Title:		Department:			
Hospital Name (if different than above):					
Address, City and State (if different than ab	ove):				

If you have no affected product at your facility, check here: \_\_\_\_\_ If you have affected product at your facility, but are choosing to use the product, check here: \_\_\_\_\_ If you have affected product to return, please complete the table below:

Affected Lot Number:	Quantity Being Returned:	Return RMA # (to be assigned by Getinge)	
-			
2 7			

Return the completed form by EMAIL to: [INSERT SSU EMAIL] or FAX to [INSERT SSU FAX].

# Atrium Advanta VXT and Flixene Vascular Grafts with Slider GDS

Product Codes (REF): 22012, 22014, 22016, 22017, 22018, 22019, 22025, 22026, 22027, 22028, 22058, 22059, 22061, 22062, 22063, 22064, 22070, 22071, 22072, 22075, 22076, 22114, 22115, 22116, 22117, 22169, 22170, 22175, 22176, 22185, 22186, 22187, 22190, 22192, 22209, 22212, 22213, 22214, 22220, 22221, 22222, 22225, 22227, 22266, 22267, 22297, 25052, 25056, 25058, 25059, 25061, 25062, 25126, 25128, 25129, 25134, 25135, 25137, 25138, 25141, 25142

**Expiration Dates**: Prior to 27FEB2027

#### PLEASE POST THIS WARNING LABEL NEAR ALL PRODUCT INVENTORY

#### **Potential Defect:**

Atrium Medical Corporation/Getinge is initiating a voluntary Medical Device Removal due to a potential that components of the Slider GDS are insufficiently crimped together.

## **READ PRIOR TO USE OF DEVICE**

Do the following:

#### 1. Return Affected Product

- a. If you have any affected grafts of the Product REF numbers and Expirations Dates above return the product.
- b. Please contact your local Atrium Medical Corporation/Getinge Customer Support department at (888) 943-8872 (press option 2), Monday through Friday, between the hours of 8:00 a.m. and 6:00 p.m. (Eastern Time Zone) to receive instructions for returning any affected unused/unexpired product.
- c. Atrium Medical Corporation/Getinge will provide replacement product upon your acknowledgement that you have affected product for return. You can expect to receive replacement product within 5-8 weeks for most graft references after documentation has been received.

# 2. <u>As stated above, you are instructed to return affected product</u>. <u>However, if there is a medical need</u> to use the device and there is no alternative device available, then the graft may be used by removing the Slider GDS component as described below.</u>

- **A.** Cut the Slider GDS off the graft using sharp surgical scissors or a scalpel. Remove the clear plastic sheath. Discard the Slider GDS and the clear plastic sheath.
- **B.** Once the tunnel is formed, the physician may either:

**i.** Place the graft over the end of the Vascular Graft Tunneler Tip and connect the graft to the Vascular Graft Tunneler Tip by placing a suture through the hole in the Vascular Graft Tunneler Tip to the graft as instructed in the IFU.

ii. Follow standard surgical procedure as deemed appropriate.